

The 9830B Series programmable AC power sources provide high performance and low total harmonic distortion in a 3U form factor. The addition of positive and negative DC offset voltages expands the AC capabilities to operate in DC and AC+DC output coupling modes. The user can select built-in and user-defined harmonic waveforms or select from standard sine, square or clipped sine outputs. The high output current crest factor and low input resistance are suitable for high inrush current measurements when evaluating capacitive or inductive loads. 3-Phase power can be achieved by connecting 3 units of the same model in a master and slave configuration using the optional TL983P 3-Phase sync adapters.

	000000	(
USB LAN	RS232	GPIB

Measurement display

	Output On 🔴			
300.0 \	/rms	10.00	Arms	Program
60.00	Hz 3	000.00	w	Configure
V _{pp} 4 +A _{pk}	24.00 0.00	S (VA) Q (VAR)	0.00 0.00	System
-A _{pk} Inrush (A)	0.00 0.00	CF PF	0.00 0.00	Display 2 of 3
Outp				

All 12 measurements can be displayed simultaneously on a large and bright 4.3" color LCD

Model		9832B	9833B
Max. Power		2000 VA	3000 VA
Max. Voltage	AC (rms)	I50 V /	300 V
	DC	± 212 V / ± 424 V	
Max. Current (rms)	0 - 150 V	20 A	30 A
	0 - 300 V	10 A	15 A
Frequency Range	Single phase	45 Hz to	1200 Hz
	3-Phase	45 Hz to 600 Hz	
Total Harmonic Distortion (THD)		≤ 0.5 % at 45 Hz to 4	00 Hz (resistive load)
Remote Interface		LAN, USB, GPIB, and RS232	

3-Phase AC power



Connect additional units for split, 2 and 3 phase testing.



- Supports 3-phase Y configuration
- Full 0° to 360° phase control
- 45 Hz to 600 Hz operating frequency
- Up to 2000 VA / 3000 VA per phase



Features & Benefits

- AC, DC and AC+DC power source
- 3-Phase capability using 3 AC sources and the 3-Phase kit (TL983P-KIT)
- Low total harmonic distortion (THD) meets the IEC 61000-3-2 standard
- Comprehensive measurement capabilities Vrms, Arms, Vdc, +Apk, -Apk, inrush current, frequency, power factor, apparent power, reactive power, true power, and crest factor
- 0.98 power factor at AC input stage
- Built-in standard waveforms sine, square, clipped sine
- 30 built-in THD waveforms
- Amplifier mode with 1.2 kHz bandwidth for generating user-defined arbitrary waveforms
- Step, List and Pulse modes for generating power line disturbance (PLD) simulations. List mode supports 10 user-defined programs with up to 100 programmable steps
- Generate custom harmonic waveforms on a PC and download them to the instrument's 5 non-volatile memory locations
- Digital I/O port supporting external trigger, transient indication, failure status indication, remote inhibit, RS232, and external analog output level programming interface
- Comprehensive protection modes OVP, OCP, OPP, OTP, fan failure, output timer and key lock
- LabVIEWTM driver and application software with soft panel for remote control available
- Control the AC source from a standard web browser via built-in web server

Applications


- Pre-compliance testing
- Simulate grid faults, voltage sags, frequency, and phase disturbances, according to IEC61000-4-11/14/28/34
- Electromagnetic compatibility (EMC), according to IEC61000-3-2
- Consumer electronics, appliances, industrial controls, avionics
- Evaluate transformers, TRIACs, SCRs, and passive components

Technical data subject to change © B&K Precision Corp. 2020

www.valuetronics.com

www.bkprecision.com

Front panel



Intuitive user interface

The numeric keys and rotary knob provide a convenient interface for setting output parameters quickly and precisely. All measurements and setting values are concurrently displayed on the screen including a graphical display of the output waveform. Up to 100 instrument settings can be saved and recalled to and from internal storage memory. Save screenshots and save /recall settings to the USB host interface.

Rear panel



Chassis ground AC input terminal

www.valuetronics.com

Operation highlights

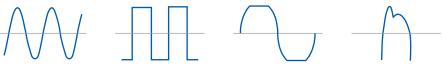
Adjustable AC/DC voltage levels, frequency and timing parameters allow for simulation of voltage drops and periodic power surges and sags. Step, pulse and list modes are used to generate complex power line disturbance simulations. Select from built-in waveforms or generate user-defined waveforms with the included PC software or by connecting an arbitrary waveform generator to the instrument's analog input.

Step mode



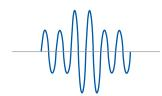
Generate step-up or step-down output based on user-defined voltage, frequency, phase, and interval settings.

Waveform operations



Select sine, square, clipped sine or harmonic distortion waveforms. Set amplitude, frequency and phase.

Pulse mode




Pulse mode allows the generation of single or multiple pulses with user defined voltage, duty cycle, and phase. Either AC or DC (-424.0 to +424.0 V) output operation is supported.

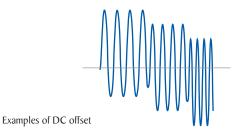
List mode



List mode supports the generation of complex output sequences with varying time, amplitude, frequency, and voltage. Up to 100 steps in 10 programs can be saved and executed. This allows the user to build a wide range of waveforms to simulate power grid faults and disturbances.

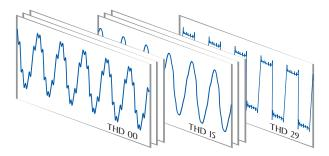






The 9830 Series is capable of generating AC+DC waveforms. When operating in pulse, step and list mode, the AC signal can be combined with either a positive or negative DC offset voltage, allowing users to create a wide range of waveforms.

Built-in THD Waveforms




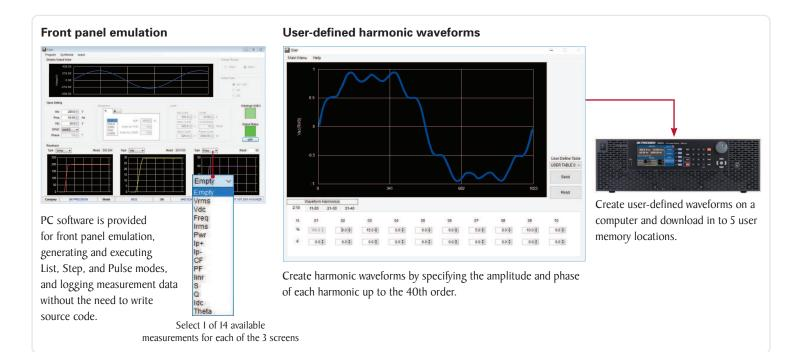
Select from 30 built-in THD (total harmonic distortion) waveforms


Operation highlights

Arbitrary waveform generation in amplifier mode

To further extend the capabilities of the 9830P series, custom waveforms can be applied to the analog BNC input. The custom waveform can be created using WaveXpressTM, a comprehensive stand-alone B&K Precision application, allowing users to easily generate, edit, and upload custom waveforms to an arbitrary waveform generator, which then drives the AC power source output. WaveXpressTM allows users to define waveforms by importing a csv file, define it freehand on the computer, or by importing a real-world waveform captured on a digital oscilloscope.







Built-in web server that allows users to configure, control, or monitor the basic settings of the power source from a remote computer using a web browser.

www.valuetronics.com

Three and multi-phase operation

Phase settings



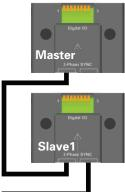
Set voltage, frequency, and phase directly from the front panel on each AC source.

3-Phase kit option



The 3-phase kit (TL983P-KIT) includes three adapters and two standard pin to pin RJ45 cables.

Phase synchronization



rear of the AC source. Standard RJ45 communication cables connect each adapter to route the 3-phase synchronization signal from the master to the slave units.

The TL983P adapters connect

to the Digital I/O connector on the



Slave2

The 8-pin digital I/O terminal block preserves commonly used signaling pins including remote inhibit, AC on, and fault out capabilities while in 3-phase operation.

Application software

Application software offers convenient control, monitoring, and data logging capabilities. This software supports three-phase mode or multi-phase mode for different applications.

5
Slave2
0 Volts(rms) 19.9
8 Current(A) 0.00
7 Power(VA) 0.00

Three-phase mode

Control voltage and frequency of the three-phase system remotely using the application software. Phase values are fixed at 0°, 120°, and 240°. The output monitor window displays live voltage, current, and power measurements for each connected AC source.



Multi-phase mode

Multi-phase mode allows for direct control of individual AC source parameters including voltage and phase.



Specifications

Model			9832B	9833B	
AC Output					
Output Phase			Single		
Maximum Power			2000 VA 3000 VA		
Voltage	Voltage Low		0 to 150 V		
Range ¹ (rms)	Hig	h	0 to 3	300 V	
Current (rms)	Low		20 A	30 A	
	High		10 A	15 A	
Current (peak)	Low		65 A (< 100 Hz) 50 A (> 100 Hz)	97.5 A (< 100 Hz) 75 A (> 100 Hz)	
Current (peak)	Hig	h	32.5 A (< 100 Hz) 25 A (> 100 Hz)	48.75 A (< 100 Hz) 37.5 A (> 100 Hz)	
Frequency	Single phase		45 Hz to I.2 kHz		
Range	3-Pha	ase	45 Hz to	600 Hz	
Pha	se Range		0 to 3	59.7 °	
Total	45 Hz to	400 Hz	0.5	5 %	
Harmonic	> 400 Hz	to I kHz	I	%	
Distortion ²	> I k to I	.2 kHz	2	%	
Line F	Regulation ³		0.1 %		
Load F	Regulation ³		0.1 %		
Temp.	Coefficient		0.2 % per °C		
Caret Frister	45 Hz to	100 Hz	3.25		
Crest Factor	100 Hz to	I.2 kHz	2.5		
Eff	iciency ⁴		80 % (typical)		
DC Output					
Maxin	num Power		1000 W	1500 W	
Valtara Davad	Lov	V	0 to ± 212 V		
Voltage Range ¹	Hig	h	0 to ± 424 V		
Current	Low		10 A	15 A	
Current	Hig	h	5 A	7.5 A	
Ripple and Nois	e (20 Hz to 2	20 MHz)	≤ 300 mVrms / ≤ 3 Vpp		
Output Charact	teristics				
Transient	Response Tir	ne	1.5 ms (typical)		
Output	Impedance		≤ I Ω		
Programming					
	Voltage		0.1 V		
Resolution	Phase		0.1 °		
	Freque	ency	0.01 Hz (< 100 Hz), 0.1 Hz (> 100 Hz)		
	Voltage	AC	0.2 % + 0.2 % F.S.		
Accuracy	vonage	DC	0.2 % + 0.4 % F.S.		
recuracy	Phase		0.15 %		
	Freque	ency	± 1 % (45 Hz to 100 Hz)		

Note: All specifications apply to the unit after a temperature stabilization time of IS minutes over an

- Note: All specifications apply to the unit after a temperature stabilization time of 15 minutes or ambient temperature range of 23 °C \pm 5 °C. 1 The maximum voltage is limited to 310 Vrms and \pm 438 Vdc, 3 Phase mode not supported 2 > 66% to full range 3 AC mode with sine wave and remote sense enabled 4 150 VAC (150 V range) and 300 VAC (300 V range) with nominal input AC voltage. 5 Analog programming pin available on digital I/O connector, not available in 3-Phase

6	v07 <u>1</u> 520	
www.	valuetronics.com	

Measurem	ent				
	Volta	age	0.1	V	
	Curr	ent	0.0	А	
Resolution	Pow	ver	0.01	W	
Frequency		encu	0.01 Hz (< 100 Hz)		
		ency	0.1 Hz (>	100 Hz)	
Accuracy	Voltage	AC	0.25 % + 0.25 % F.S.		
	DC		0.25 % + 0.5 % F.S.		
	Current	AC	0.25 % + 0.375 % F.S. (rms) 0.4 % + 0.75 % F.S. (Peak)	0.25 % + 0.25 % F.S. (rms) 0.25 % + 0.5 % F.S. (Peak)	
		DC	0.25 %+3 % F.S	0.25 %+2% F.S	
	Pow	ver	1 % of F.S. for frequency \leq 500 Hz 2 % of F.S. for frequency $>$ 500 Hz		
	Frequ	ency	0.5	%	
AC Input					
١	/oltage		190 V to	250 V	
Fr	requency		47 Hz to	o 63 Hz	
Maxi	mum Powe	r	2500 VA	3800 VA	
Maxin	num Currei	nt	13.2 A	20 A	
Pov	ver Factor		0.98 (typical)		
General					
Analog	Input Voltage Range		0 to ± 12.5 V		
BNC Input Input Impedance		bedance	200 kΩ		
Bandwidth		vidth	1.2 kHz		
Storage Memory		у	10 programs, up to 100 steps total (List mode) 5 memory locations for user-defined waveforms 9 instrument settings		
Remote Interface		e	Analog programming ⁵ , USB (USBTMC or virtual COM), RS232 ^{5,} GPIB, and Ethernet		
Command	l Response	e time	50 ms		
Pr	otection		OVP, OCP, OPP, OTP		
Operatir	ng Tempera	ature	32 °F to IO4 °F (0 °C to 40 °C)		
Storage	e Temperat	ure	-40 °F to I85 °F (-40 °C to 85 °C)		
Environmental Conditions		itions	\leq 80% Relative Humidity up to 35 °C, non-condensing		
Dimensions (W x H x D)		x D)	16.5" x 5.2" x 22" (420 x 132 x 560 mm)		
Weight			52.9 lbs (24 kg)		
W	/arranty		3 Years		
Included Accessories		ries	AC power cord with input connector, test report & certificate of calibration		
Optional Accessories		Rackmount ears with handles (RK3U) & 3-Phase sync adapter (TL983P), 3-Phase kit (TL983P-KIT			

9830B Series Accessories





. (Standard) RK3U (Optional)

For the most current user manual visit: bkprecision.com

www.bkprecision.com

About B&K Precision

For more than 60 years, B&K Precision has provided reliable and value-priced test and measurement instruments worldwide.

Our headquarters in Yorba Linda, California houses our administrative and executive functions as well as sales and marketing, design, service, and repair. Our European customers are most familiar with B&K through our French subsidiary, Sefram. Engineers in Asia know us through our B+K Precision Taiwan operation. Our B&K Brasil office supports our expanding customer base in Brazil and other South American countries. The independent service center in Singapore services customers in Singapore, Malaysia, Vietnam, and Indonesia.



Quality Management System

B&K Precision Corporation is an ISO9001 registered company employing traceable quality management practices for all processes including product development, service, and calibration.

ISO9001:2015

Certification body NSF-ISR Certificate number 6Z241-IS8



Video Library

View product overviews, demonstrations, and application videos in English, Spanish and Portuguese.

http://www.youtube.com/user/BKPrecisionVideos

Product Applications

Browse all of our supported product and mobile applications. http://bkprecision.com/product-applications

www.valuetronics.com